EAST KINGS ROAD FOOTFALL

Week 20, 12 May – 18 May 2025

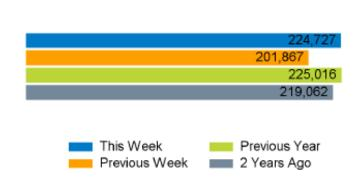
KING'S SROAD PARTNERSHIP

Weekly Footfall Counts

	Year to date %		Year or	n year %	Week on week %		
	2025	2024	2025	2024	2025	2024	
King's Road	1.3%	1.4%	-0.1%	2.7%	11.3%	2.3%	
Greater London	1.6%	0.9%	-1.6%	-2.7%	2.5%	1.1%	
UK	1.0%	-0.7%	-0.5%	-2.6%	1.1%	-1.1%	

Benchmark calculations (Year on Year and Week on Week) have been calculated using like for like data sets (only those counters available in both comparison periods) to ensure statistical accuracy

Footfall Counts by week



Weather

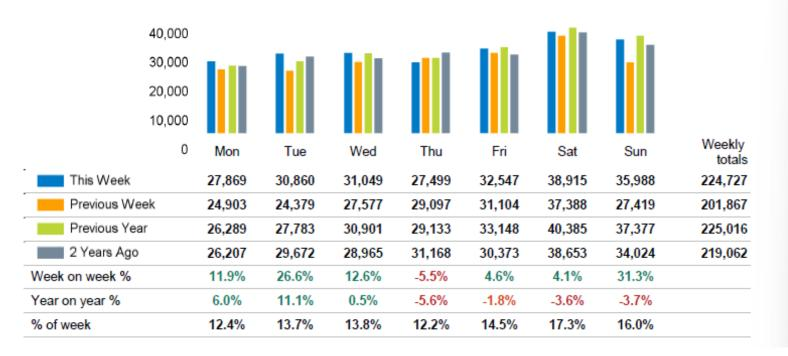
	Mon	Tue	Wed	Thu	Fri	Sat	Sun	
This week	- <u>;</u> ċ;-	- <u>;</u> ċ;-	- <u>;</u> o;-		- <u>;</u> o;-	- <u>;</u> ċ;-	ď	
	25°	24°	24°	23°	18°	20°	18°	
Previous week				\triangle	- <u>;</u> ф;-	- <u>;</u> ċ;-	- <u>;</u> ċ;-	
	14°	15°	17°	17°	19°	22°	25°	
Previous year	•	•	•	•	ď	•	- <u>;</u> ċ;-	
	26°	18°	21°	21°	22°	22°	23°	

EAST KINGS ROAD FOOTFALL

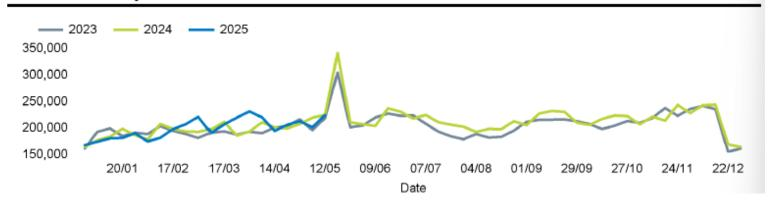
Week 20, 12 May – 18 May 2025



Footfall Counts by day



Footfall Counts by week

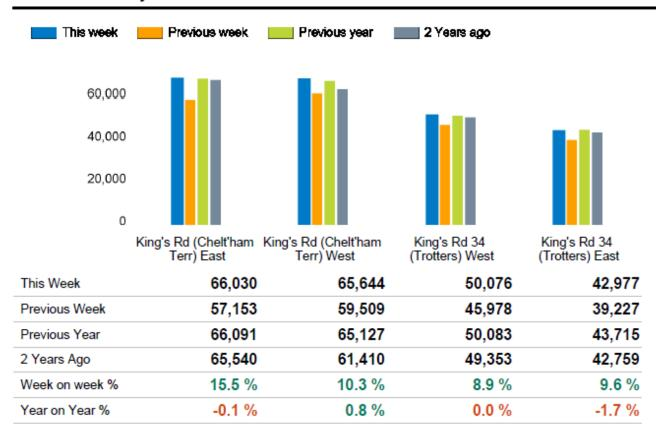


EAST KINGS ROAD FOOTFALL

Week 20, 12 May – 18 May 2025



Footfall Counts by location



WEST KINGS ROAD FOOTFALL

Week 20, 12 May – 18 May 2025

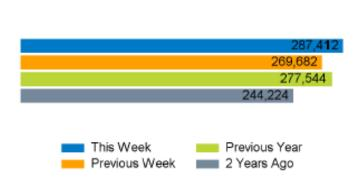
KING'S SROAD

Weekly Footfall Counts

	Year to date %		Year or	n year %	Week on week %		
	2025	2024	2025	2024	2025	2024	
King's Road, London - Additionals	5.9%	1.8%	3.6%	-1.6%	6.6%	6.4%	
Greater London	1.6%	0.9%	-1.6%	-2.7%	2.5%	1.1%	
UK	1.0%	-0.7%	-0.5%	-2.6%	1.1%	-1.1%	

Benchmark calculations (Year on Year and Week on Week) have been calculated using like for like data sets (only those counters available in both comparison periods) to ensure statistical accuracy

Footfall Counts by week



Weather

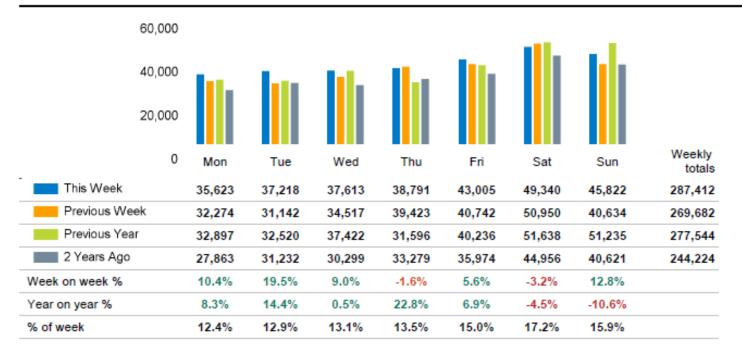
	Mon	Tue	Wed	Thu	Fri	Sat	Sun
This week	- <u>Ö</u> -	- <u>;</u> o;-	- <u>;</u> ċ;-		- <u>;</u> ċ;-	- <u>Ö</u> -	<u>گ</u>
	25°	24°	24°	23°	18°	20°	18°
Previous week		•	•		·ợ:	-Ò-	- <u>Ö</u> -
	14°	15°	17°	17°	19°	22°	25°
Previous year	•	•	•	•	<u>๕</u>	•	- <u>;</u>
	26°	18°	21°	21°	22°	22°	23°

WEST KINGS ROAD FOOTFALL

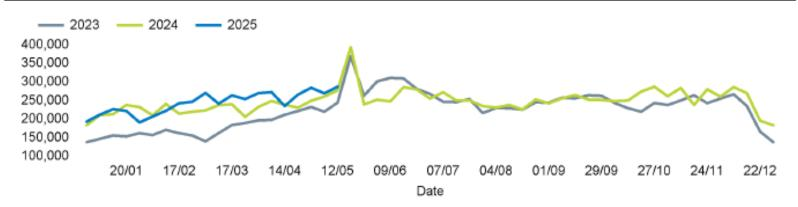
Week 20, 12 May – 18 May 2025



Footfall Counts by day



Footfall Counts by week



WEST KINGS ROAD FOOTFALL

Week 20, 12 May – 18 May 2025



Footfall Counts by location

