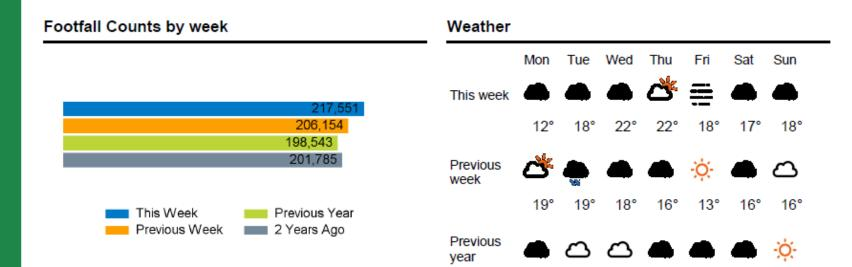
## **FOOTFALL** Week 42, 2024 14 Oct – 20 Oct 2024

## Weekly Footfall Counts

	Year to date %		Year on year %		Week on week %	
	2024	2023	2024	2023	2024	2023
King's Road	3.3%	<b>-2.7</b> %	9.6%	<b>-1.6</b> %	5.5%	-4.5%
Greater London	0.7%	8.5%	5.4%	-2.4%	-2.3%	<b>-6.4%</b>
UK	-0.9%	4.2%	3.3%	-3.3%	-1.4%	-5.7%

Benchmark calculations (Year on Year and Week on Week) have been calculated using like for like data sets (only those counters available in both comparison periods) to ensure statistical accuracy



13°

15°

16°

18°

17°

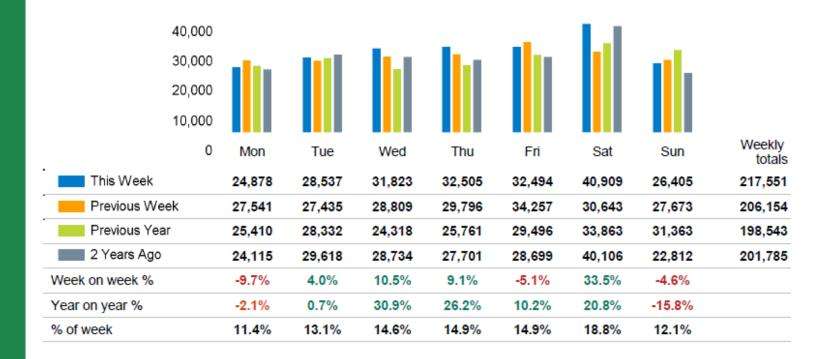
18°

16°

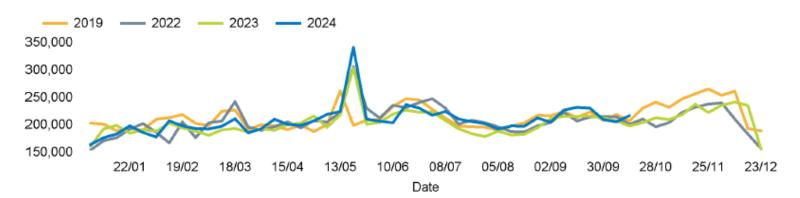


King's Road Partnership

**FOOTFALL** Week 42, 2024 14 Oct – 20 Oct 2024 Footfall Counts by day



## Footfall Counts by week



KING'S SROAD