FOOTFALL

Week 18, 29 April – 05 May 2024

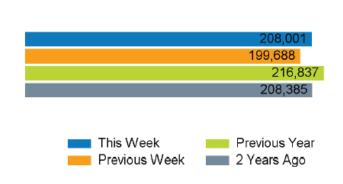


Weekly Footfall Counts


	Year to date %		Year on year %		Week on week %	
	2024	2023	2024	2023	2024	2023
King's Road	0.7%	-0.5%	-4.1%	4.1%	4.2%	6.3%
Greater London	0.7%	13.8%	1.7%	8.2%	4.0%	-2.1%
UK	-1.0%	7.6%	1.1%	4.1%	6.1%	-2.1%

Benchmark calculations (Year on Year and Week on Week) have been calculated using like for like data sets (only those counters available in both comparison periods) to ensure statistical accuracy

Footfall Counts by week



Weather

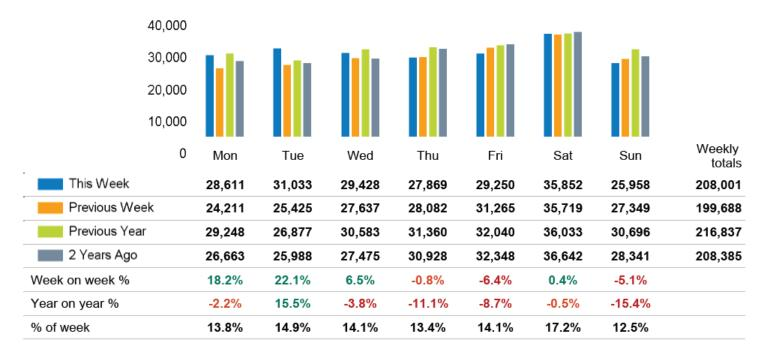


FOOTFALL

Week 18, 29 April – 05 May 2024



Footfall Counts by day



Footfall Counts by week

